


### My AIA Online Payment Guide

V1 | September 2020



# Life insurance policy premiums and takaful certificate contributions, policy loans, automatic premium loans:

#### 1. JOMPAY

- i. One-off payment
- ii. Recurring payment via M2U
- iii. Recurring payment via Public Bank e-banking
- 2. Maybank2U Mobile App
- 3. NEW Maybank2U
- 4. OLD Maybank2U
- 5. Public Bank e-banking
- 6. Debit/Credit Card on My AIA

### **AIA Vitality Fee:**

Online payment process for AIA Vitality fee



#### **JomPAY**

- One-off payment
- Recurring payment via M2U
- Recurring payment via Public Bank e-banking

Maybank2U Mobile App

**New M2U** 

Old M2U

PBB e-banking

Debit/Credit
Card on MyAIA

#### PAY ONLINE VIA JomPAY ONE-OFF PAYMENT

Step 1
Select JomPAY as payment option

Step 2 Fill in your details

Step 3 Verification

Logon to your preferred Internet or Mobile Banking provider. Under **Bill Payments**, search for **JomPAY**.

#### **NOTE:**

- Only renewal and recurring policy payments are allowed.
- Not applicable for first premium payments for newly bought policies with AIA.
- Not applicable for AIA Vitality premium payments
- Not applicable for Mortgage payment



#### **JomPAY**

- One-off payment
- Recurring payment via M2U
- Recurring payment via Public Bank e-banking

Maybank2U Mobile App

**New M2U** 

Old M2U

PBB e-banking

Debit/Credit
Card on MyAIA

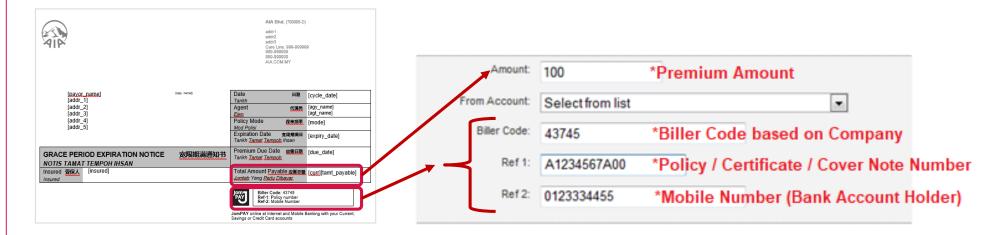
### PAY ONLINE VIA JomPAY ONE-OFF PAYMENT

Step 1
Select JomPAY as payment
option

Step 2 Fill in your details

Step 3 Verification

Enter your premium amount, select your preferred bank account, and key in your policy details which can be found on your statement.



#### **Note:** Biller Code Reference

Biller Code	Company Names
43745	AIA Bhd.
83956	AIA General Berhad
66795	AIA Public Takaful Berhad

At the moment JomPAY is only available for AIA's Individual Life, General Insurance policies and Takaful Certificates.



#### **JomPAY**

- One-off payment
- Recurring payment via M2U
- Recurring payment via Public Bank e-banking

Maybank2U Mobile App

**New M2U** 

Old M2U

PBB e-banking

Debit/Credit
Card on MyAIA

### PAY ONLINE VIA JomPAY ONE-OFF PAYMENT

Step 1
Select JomPAY as payment option

Step 2
Fill in your details

Step 3 Verification

In your subsequent screens, please key in your TAC number/ Authentication code. Once done, click Confirm/Submit to complete the transaction

#### Tips:

Do add our biller code as your "favourite" for your convenience in the future



# Life insurance policy premiums and takaful certificate contributions, policy loans, automatic premium loans:

#### 1. JOMPAY

- i. One-off payment
- ii. Recurring payment via M2U
- iii. Recurring payment via Public Bank e-banking
- 2. Maybank2U Mobile App
- 3. NEW Maybank2U
- 4. OLD Maybank2U
- 5. Public Bank e-banking
- 6. Debit/Credit Card on My AIA

### **AIA Vitality Fee:**

Online payment process for AIA Vitality fee



#### **JomPAY**

- One-off payment
- Recurring payment via M2U
- Recurring payment via Public Bank e-banking

Maybank2U Mobile App

New M2U

Old M2U


PBB e-banking

Debit/Credit
Card on MyAIA

#### **HOW TO SET RECURRING PAYMENT VIA M2U**

Step 1
Select JomPAY as payment option
Step 2
Fill in your details

Select "JOMPAY" and key in AIA Biller Code





#### **JomPAY**

- One-off payment
- Recurring payment via M2U
- Recurring payment via Public Bank e-banking

Maybank2U Mobile App

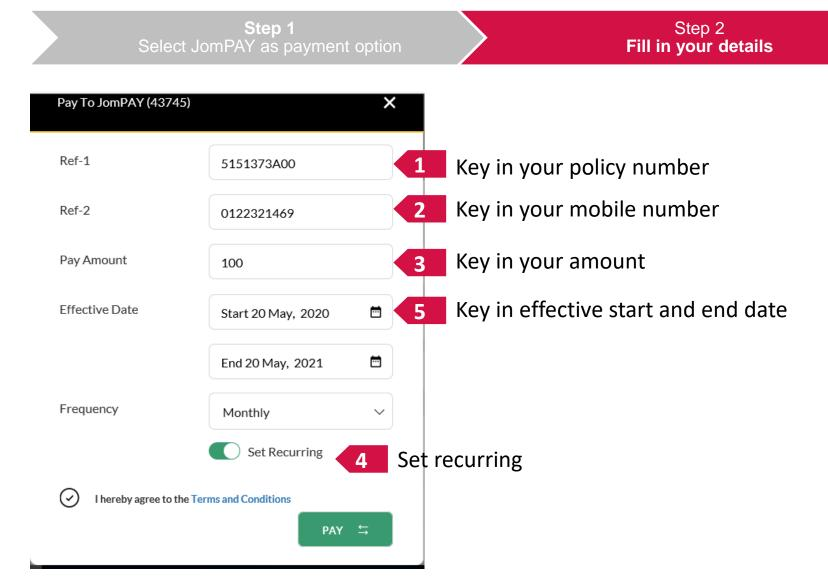
**New M2U** 

Old M2U

PBB e-banking

Debit/Credit
Card on MyAIA

#### **HOW TO SET RECURRING PAYMENT VIA M2U**





# Life insurance policy premiums and takaful certificate contributions, policy loans, automatic premium loans:

#### 1. JOMPAY

- i. One-off payment
- ii. Recurring payment via M2U
- iii. Recurring payment via Public Bank e-banking
- 2. Maybank2U Mobile App
- 3. NEW Maybank2U
- 4. OLD Maybank2U
- 5. Public Bank e-banking
- 6. Debit/Credit Card on My AIA

### **AIA Vitality Fee:**

Online payment process for AIA Vitality fee



#### **JomPAY**

- One-off payment
- Recurring payment via M2U
- Recurring payment via Public Bank e-banking

Maybank2U Mobile App

**New M2U** 

Old M2U

PBB e-banking

Debit/Credit
Card on MyAIA

#### HOW TO SET RECURRING PAYMENT VIA PBB E-BANKING

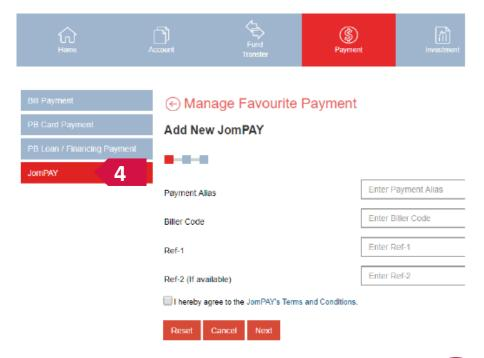
Step 1
Create Favourite Payment

Step 2
Create E-Standing
Instruction

Step 3
Select 'Bill Payment to Favourite JomPAY'

Login in to **PBB e-banking** > Select '**Payment**' > Select '**Manage Favourite Payment**' > Add New JomPay







#### **JomPAY**

- One-off payment
- Recurring payment via M2U
- Recurring payment via Public Bank e-banking

Maybank2U Mobile App

New M2U

Old M2U

PBB e-banking

Debit/Credit
Card on MyAIA

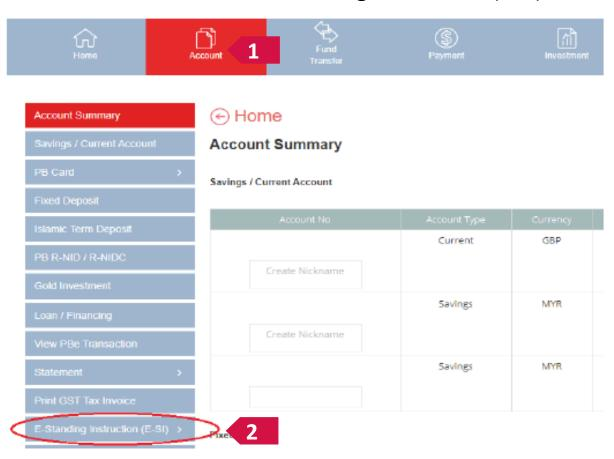
#### HOW TO SET RECURRING PAYMENT VIA PBB E-BANKING

Step 1
Create Favourite Payment

Step 2
Create E-Standing
Instruction

Step 3
Select 'Bill Payment to
Favourite JomPAY'

#### Select 'Account' > Select 'E-Standing Instruction' (E-SI)





#### **JomPAY**

- One-off payment
- Recurring payment via M2U
- Recurring payment via Public Bank e-banking

Maybank2U Mobile App

**New M2U** 

Old M2U

PBB e-banking

Debit/Credit
Card on MyAIA

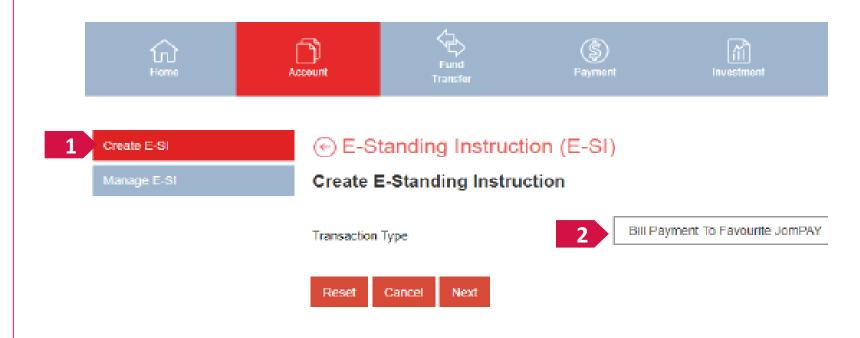
### HOW TO SET RECURRING PAYMENT VIA PBB E-BANKING

Step 1
Create Favourite Payment

Step 2
Create E-Standing
Instruction

Step 3
Select 'Bill Payment to
Favourite JomPAY'

Create E-Standing Instruction > Transaction Type > Bill Payment to Favourite JomPay





# Life insurance policy premiums and takaful certificate contributions, policy loans, automatic premium loans:

- 1. JOMPAY
  - i. One-off payment
  - ii. Recurring payment via M2U
  - iii. Recurring payment via Public Bank e-banking
- 2. Maybank2U Mobile App
- 3. NEW Maybank2U
- 4. OLD Maybank2U
- 5. Public Bank e-banking
- 6. Debit/Credit Card on My AIA

### **AIA Vitality Fee:**

Online payment process for AIA Vitality fee



#### **JomPAY**

- One-off payment
- Recurring payment via M2U
- Recurring payment via Public Bank e-banking

### Maybank2U Mobile App

New M2U

Old M2U

PBB e-banking

Debit/Credit
Card on MyAIA

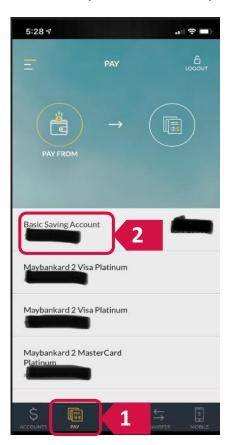
### PAY ONLINE VIA MAYBANK2U MOBILE APP

Step 1 Select Pay Step 2 Select Payee Step 3
Fill in the Details

Step 4 Input the Amount Step 5
Confirm the
Details &
Amount

Step 6
Approve the Payment

Once you have logged in to your account, select "PAY" and then select on the Saving/Current account you want to pay from.



NOTE:
Debit or Credit
card is not
accepted for this
mode of payment



#### **JomPAY**

- One-off payment
- Recurring payment via M2U
- Recurring payment via Public Bank e-banking

### Maybank2U Mobile App

New M2U

Old M2U

PBB e-banking

Debit/Credit
Card on MyAIA

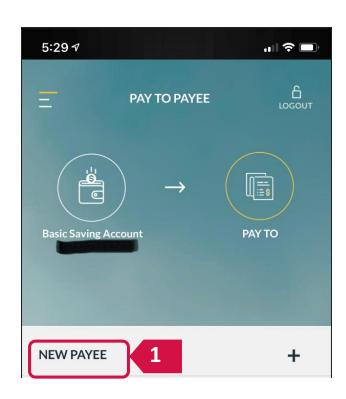
### PAY ONLINE VIA MAYBANK2U MOBILE APP

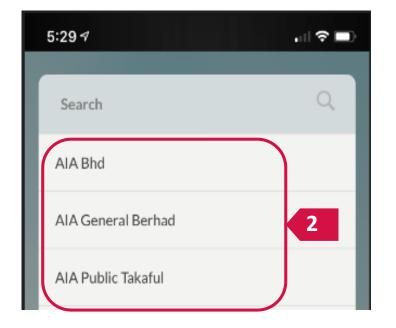
Step 1 Select Pay Step 2 Select Payee Step 3
Fill in the Details

Step 4 Input the Amount Step 5 Confirm the Details & Amount

Step 6 Approve the Payment

Select "NEW PAYEE" and select right entity that you want to pay to







### JomPAY

- One-off payment
- Recurring payment via M2U
- Recurring payment via Public Bank e-banking

### Maybank2U Mobile App

New M2U

Old M2U

PBB e-banking

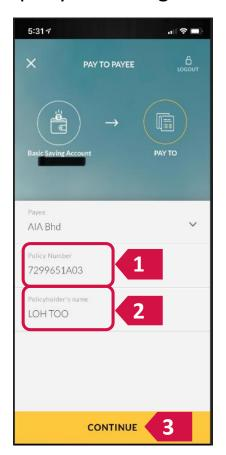
Debit/Credit
Card on MyAIA

### PAY ONLINE VIA MAYBANK2U MOBILE APP

Step 1 Select Pay Step 2 Select Payee Step 3 Fill in the Details Step 4 Input the Amount Step 5 Confirm the Details & Amount

Step 6 Approve the Payment

Input your 10 Digit Policy number and policyholder's name





### **JomPAY**

- One-off payment
- Recurring payment via M2U
- Recurring payment via Public Bank e-banking

### Maybank2U Mobile App

New M2U

Old M2U

PBB e-banking

Debit/Credit
Card on MyAIA

### PAY ONLINE VIA MAYBANK2U MOBILE APP

Step 1 Select Pay Step 2 Select Payer Step 3
Fill in the Details

Step 4 Input the Amount Step 5 Confirm the Details & Amount

Step 6 Approve the Payment

Input the amount you want to pay and select "OK"





#### **JomPAY**

- One-off payment
- Recurring payment via M2U
- Recurring payment via Public Bank e-banking

### Maybank2U Mobile App

**New M2U** 

Old M2U

PBB e-banking

Debit/Credit
Card on MyAIA

### PAY ONLINE VIA MAYBANK2U MOBILE APP

Step 1
Select Pay

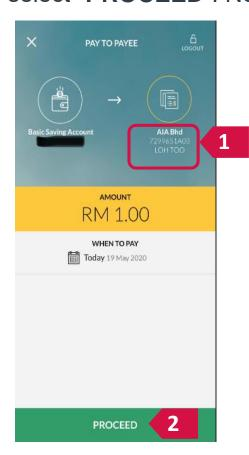
Step 2 Select Payee Step 3
Fill in the Details

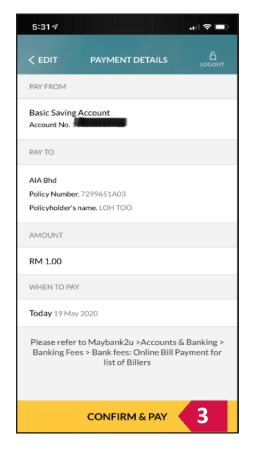
Step 4
nput the

Step 5
Confirm the
Details &
Amount

Step 6 Approve the Payment

Check the Payee Name, Policy Number, Policyholder name, amount to be paid is correct. Then select "**PROCEED**". Next, select "**CONFIRM & PAY**" if the details are all correct







#### **JomPAY**

- One-off payment
- Recurring payment via M2U
- Recurring payment via Public Bank e-banking

### Maybank2U Mobile App

**New M2U** 

Old M2U

PBB e-banking

Debit/Credit
Card on MyAIA

### PAY ONLINE VIA MAYBANK2U MOBILE APP

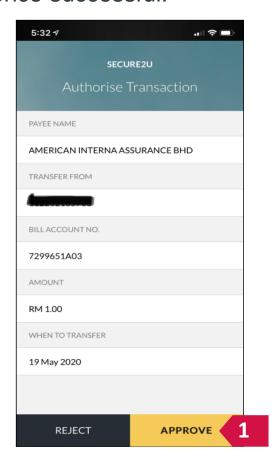
Step 1
Select Pay

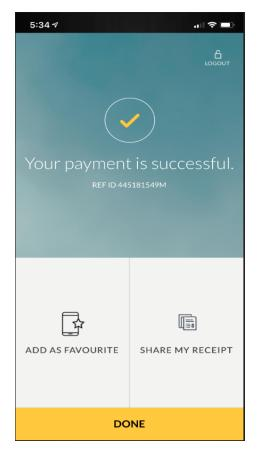
Step 2 Select Payee Step 3 Fill in the Details Step 4
Input the
Amount

Step 5 Confirm the Details & Amount

Step 6 Approve the Payment

Select "APPROVE" to finalize the payment. Payment confirmation will appear Inթաէ բջարթերը amount, your 10-digit policy number, policyholder's name and click "Pay"







# Life insurance policy premiums and takaful certificate contributions, policy loans, automatic premium loans:

- 1. JOMPAY
  - i. One-off payment
  - ii. Recurring payment via M2U
  - iii. Recurring payment via Public Bank e-banking
- 2. Maybank2U Mobile App
- 3. NEW Maybank2U
- 4. OLD Maybank2U
- 5. Public Bank e-banking
- 6. Debit/Credit Card on My AIA

### **AIA Vitality Fee:**

Online payment process for AIA Vitality fee



### **JomPAY**

- One-off payment
- Recurring payment via M2U
- Recurring payment via Public Bank e-banking

Maybank2U Mobile App

**New M2U** 

Old M2U

PBB e-banking

Debit/Credit
Card on MyAIA


### PAY ONLINE VIA (NEW) MAYBANK2U

Step 1
Select Pay & Transfer

Step 2 Select Payee Step 3
Fill in the Details

Once you have logged in to M2U, select "PAY & TRANSFER" followed by "PAY"







#### **JomPAY**

- One-off payment
- Recurring payment via M2U
- Recurring payment via Public Bank e-banking

Maybank2U Mobile App

**New M2U** 

Old M2U

PBB e-banking

Debit/Credit
Card on MyAIA

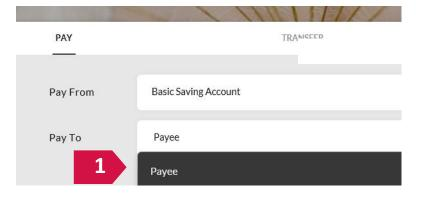
### PAY ONLINE VIA (NEW) MAYBANK2U

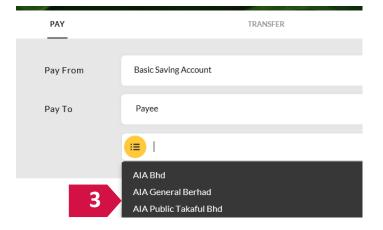
Step 1
Select Pay & Transfer

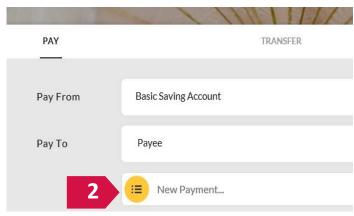
Step 2
Select Payee

Step 3
Fill in the Details

Next, select "Payee" and click on "New Payment". Select the right entity from the drop down list.







AIA BHD > Life Policy
AIA GENERAL BERHAD > General Insurance Policy
AIA Public Takaful Bhd > Takaful Policy



#### **JomPAY**

- One-off payment
- Recurring payment via M2U
- Recurring payment via Public Bank e-banking

Maybank2U Mobile App

**New M2U** 

Old M2U

PBB e-banking

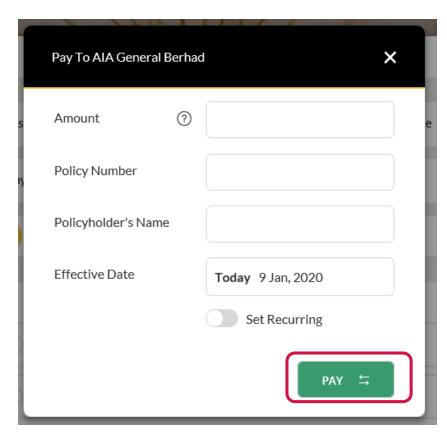
Debit/Credit
Card on MyAIA

### PAY ONLINE VIA (NEW) MAYBANK2U

Step 1
Select Pay & Transfer

Step 2 Select Payee Step 3
Fill in the Details

Input your payment amount, your 10-digit policy number, policyholder's name and click "Pay"





# Life insurance policy premiums and takaful certificate contributions, policy loans, automatic premium loans:

- 1. JOMPAY
  - i. One-off payment
  - ii. Recurring payment via M2U
  - iii. Recurring payment via Public Bank e-banking
- 2. Maybank2U Mobile App
- 3. NEW Maybank2U
- 4. OLD Maybank2U
- 5. Public Bank e-banking
- 6. Debit/Credit Card on My AIA

### **AIA Vitality Fee:**

Online payment process for AIA Vitality fee



### **JomPAY**

- One-off payment
- Recurring payment via M2U
- Recurring payment via Public Bank e-banking

Maybank2U Mobile App

**New M2U** 

Old M2U

PBB e-banking

Debit/Credit
Card on MyAIA

### PAY ONLINE VIA (OLD) MAYBANK2U

Step 1
Select Account
& Banking

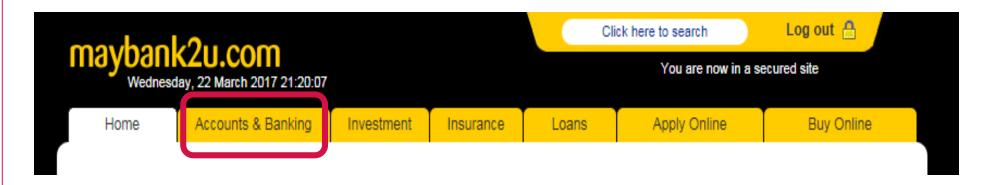
Step 2
Select Bill
Payment

Step 3
Select
Insurance &
Takaful

Step 4
Select the
Corporation

Step 5 Fill in the Details Step 6 Request for TAC

Once you have logged in, select "Accounts & Banking"





#### **JomPAY**

- One-off payment
- Recurring payment via M2U
- Recurring payment via Public Bank e-banking

Maybank2U Mobile App

**New M2U** 

Old M2U

PBB e-banking

Debit/Credit
Card on MyAIA

### PAY ONLINE VIA (OLD) MAYBANK2U

Step 1
Select Account
& Banking

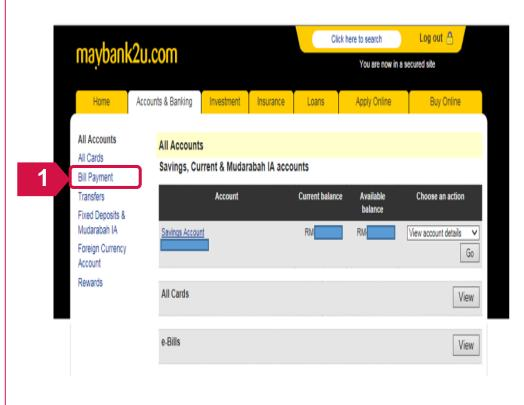
Step 2 Select Bill Payment Step 3
Select
Insurance &
Takaful

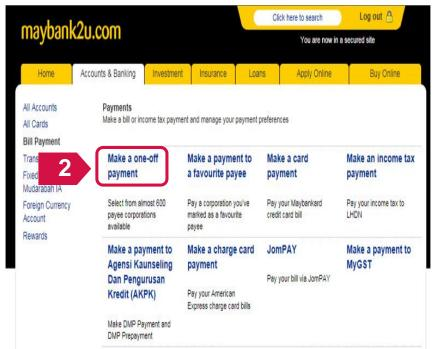
Step 4
Select the
Corporation

Step 5
Fill in the
Details

Step 6 Request for TAC

Select "Bill Payment" followed by "Make a one-off payment"







#### **JomPAY**

- One-off payment
- Recurring payment via M2U
- Recurring payment via Public Bank e-banking

Maybank2U Mobile App

**New M2U** 

Old M2U

PBB e-banking

Debit/Credit
Card on MyAIA

### PAY ONLINE VIA (OLD) MAYBANK2U

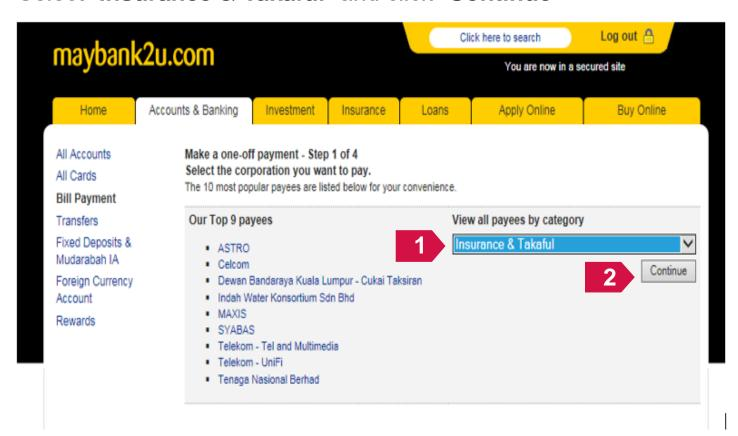
Step 1
Select Account
& Banking

Step 2 Select Bill Payment Step 3 Select Insurance & Takaful

Step 4 Select the Corporation Step 5
Fill in the
Details

Step 6 Request for TAC

#### Select "Insurance & Takaful" and click "Continue"





#### **JomPAY**

- One-off payment
- Recurring payment via M2U
- Recurring payment via Public Bank e-banking

Maybank2U Mobile App

New M2U

Old M2U

PBB e-banking

Debit/Credit
Card on MyAIA

### PAY ONLINE VIA (OLD) MAYBANK2U

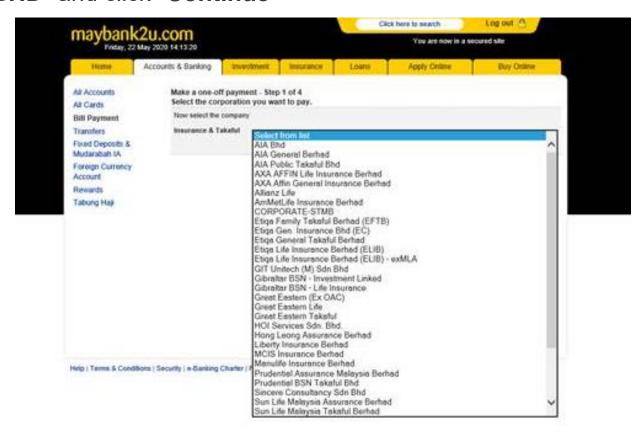
Step 1
Select Account
& Banking

Step 2 Select Bill Payment Step 3 Select Insurance & Takaful

Step 4 Select the Corporation Step 5
Fill in the
Details

Step 6 Request for TAC

Select either "AIA BHD", "AIA GENERAL BERHAD" or "AIA PUBLIC TAKAFUL BHD" and click "Continue"





#### **JomPAY**

- One-off payment
- Recurring payment via M2U
- Recurring payment via Public Bank e-banking

Maybank2U Mobile App

**New M2U** 

Old M2U

PBB e-banking

Debit/Credit
Card on MyAIA

### PAY ONLINE VIA (OLD) MAYBANK2U

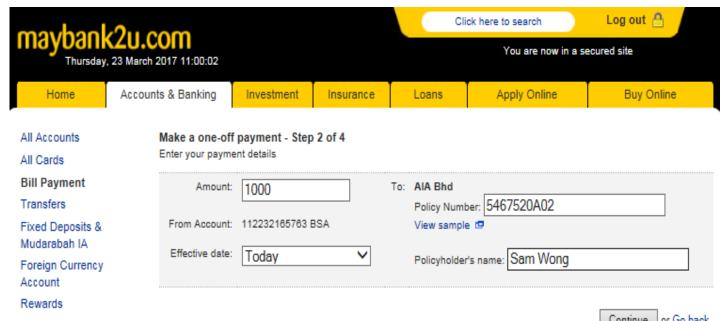
Step 1
Select Account
& Banking

Step 2 Select Bill Payment Step 3 Select Insurance & Takaful

Step 4 Select the Corporation Step 5
Fill in the
Details

Step 6
Request for TAC

Input your **payment amount**, your **10-digit policy number** and **policyholder's name** and click "**Continue**"



Continue or Go back



#### **JomPAY**

- One-off payment
- Recurring payment via M2U
- Recurring payment via Public Bank e-banking

Maybank2U Mobile App

**New M2U** 

Old M2U

PBB e-banking

Debit/Credit
Card on MyAIA

### PAY ONLINE VIA (OLD) MAYBANK2U

Step 1
Select Account
& Banking

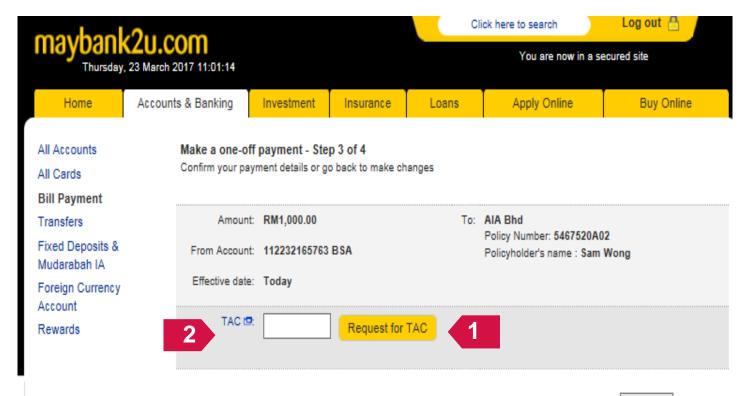
Step 2 Select Bill Payment Step 3 Select Insurance & Takaful

Step 4
Select the
Corporation

Step 5
Fill in the
Details

Step 6 Request for TAC

Click "Request for TAC" and input the 6 digit pin that is sent by SMS to your mobile phone and click "Confirm" to complete the payment.





# Life insurance policy premiums and takaful certificate contributions, policy loans, automatic premium loans:

- 1. JOMPAY
  - i. One-off payment
  - ii. Recurring payment via M2U
  - iii. Recurring payment via Public Bank e-banking
- 2. Maybank2U Mobile App
- 3. NEW Maybank2U
- 4. OLD Maybank2U
- 5. Public Bank e-banking
- 6. Debit/Credit Card on My AIA

### **AIA Vitality Fee:**

Online payment process for AIA Vitality fee



#### **JomPAY**

- **One-off payment**
- **Recurring payment** via M2U
- **Recurring payment** via Public Bank e-banking

Maybank2U **Mobile App** 

**New M2U** 

Old M2U

**PBB** e-banking

**Debit/Credit** Card on MyAIA

#### PAY ONLINE VIA PUBLIC BANK E-BANKING

Step 1 Select **Payment**  Select Bill

Fill in the Details

Confirmation

Once you have logged in to Public Bank Online Banking, select "PAYMENT"







#### Welcome to PBe Personal Banking

Ms LEE IN YEOU, your last login was on Thursday, 23 Mar 2017 at 13:33:19





#### E-Mail / SMS to Beneficiary via PBe

Effective 15 February 2017, you have the option to send a standard e-mail or SMS notification of a fund transfer made to the beneficiary. It is free via e-mail and RM0.21 (GST inclusive)



#### **JomPAY**

- One-off payment
- Recurring payment via M2U
- Recurring payment via Public Bank e-banking

Maybank2U Mobile App

New M2U

Old M2U

**PBB** e-banking

Debit/Credit
Card on MyAIA

#### PAY ONLINE VIA PUBLIC BANK E-BANKING

Step 1
Select
Payment
Step 2
Select Bill
Payment

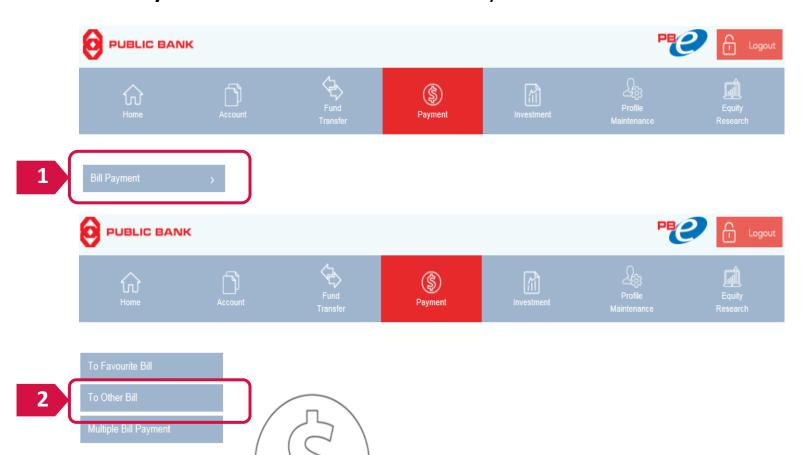
Step 3
Select The
Right Entity

Step 4
Fill in the
Details

Step 5 Verification

Step 6 Confirmation

Select "Bill Payment" from the menu followed by "To Other Bill"





#### **JomPAY**

- One-off payment
- Recurring payment via M2U
- Recurring payment via Public Bank e-banking

Maybank2U Mobile App

**New M2U** 

Old M2U

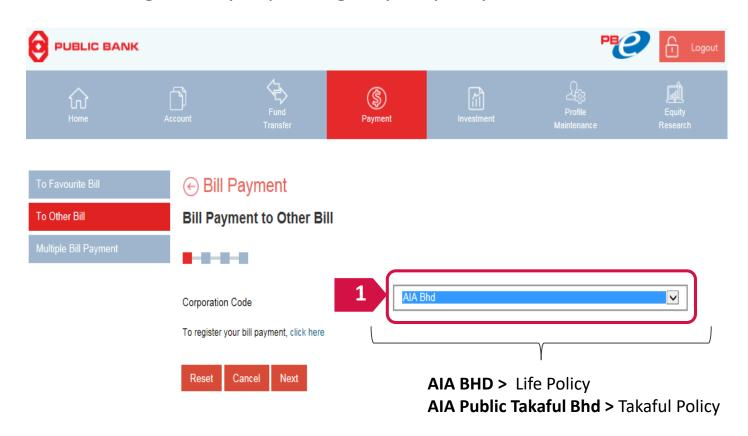
**PBB** e-banking

Debit/Credit
Card on MyAIA

#### PAY ONLINE VIA PUBLIC BANK E-BANKING

Step 1
Select Select Bill Payment Step 2
Step 3
Select The Right Entity
Step 4
Fill in the Details
Step 5
Verification
Step 5
Confirmation

Select the right entity depending on your policy/certificate and click "Next"





#### **JomPAY**

- One-off payment
- Recurring payment via M2U
- Recurring payment via Public Bank e-banking

Maybank2U Mobile App

**New M2U** 

Old M2U

**PBB** e-banking

Debit/Credit
Card on MyAIA

#### PAY ONLINE VIA PUBLIC BANK E-BANKING

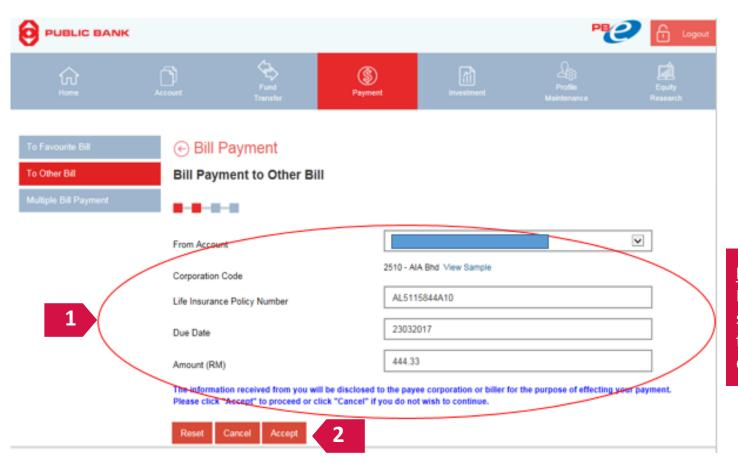
Step 1
Select
Payment

Step 2 Select Bill Payment Step 3
Select The
Right Entity

Step 4
Fill in the
Details

Step 5 Verification Step 6
Confirmation

Input your policy number, due date, payment amount and click "Accept"



#### **NOTE:**

Policy number should start with "AL" followed by your 10digit policy number



### **JomPAY**

- One-off payment
- Recurring payment via M2U
- Recurring payment via Public Bank e-banking

Maybank2U Mobile App

**New M2U** 

Old M2U

**PBB** e-banking

Debit/Credit
Card on MyAIA

#### PAY ONLINE VIA PUBLIC BANK E-BANKING

Step 1
Select
Payment

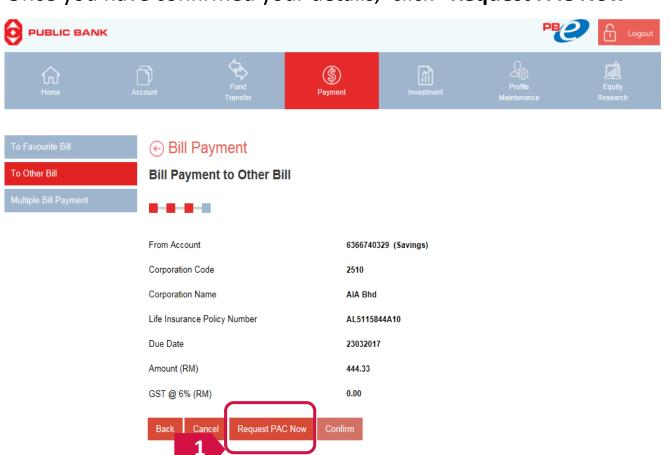
Step 2 Select Bill Payment Step 3
Select The
Right Entity

Step 4
Fill in the
Details

Step 5 Verification

Step 6
Confirmation

Once you have confirmed your details, click "Request PAC Now"





#### **JomPAY**

- One-off payment
- Recurring payment via M2U
- Recurring payment via Public Bank e-banking

Maybank2U Mobile App

**New M2U** 

Old M2U

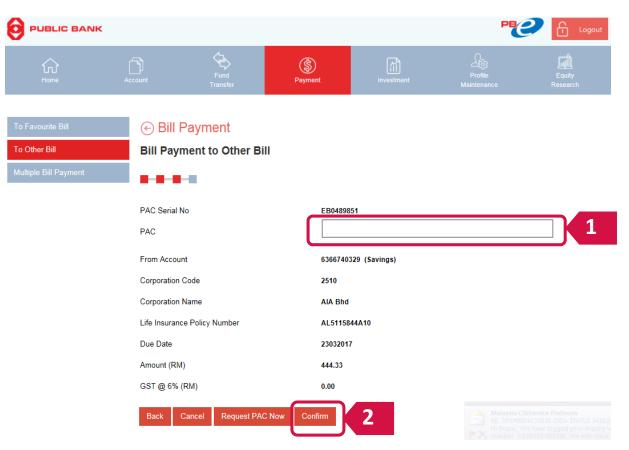
**PBB** e-banking

Debit/Credit
Card on MyAIA

#### PAY ONLINE VIA PUBLIC BANK E-BANKING

Step 1
Select
Payment
Step 2
Step 3
Step 4
Fill in the
Details
Step 5
Verification
Step 5
Confirmation

Input the 6-digit PAC code that is sent by SMS to your mobile phone and click "Confirm" to complete the payment.





# Life insurance policy premiums and takaful certificate contributions, policy loans, automatic premium loans:

- 1. JOMPAY
  - i. One-off payment
  - ii. Recurring payment via M2U
  - iii. Recurring payment via Public Bank e-banking
- 2. Maybank2U Mobile App
- 3. NEW Maybank2U
- 4. OLD Maybank2U
- 5. Public Bank e-banking
- 6. Debit/Credit Card on My AIA

### **AIA Vitality Fee:**

Online payment process for AIA Vitality fee



#### **JomPAY**

- One-off payment
- Recurring payment via M2U
- Recurring payment via Public Bank e-banking

Maybank2U Mobile App

**New M2U** 

Old M2U

PBB e-banking

Debit/Credit
Card on MyAIA

### PAY ONLINE VIA DEBIT/CREDIT CARD on My AIA

The MY AIA "Pay Online" facility is <u>available</u> for:

- i. Payment of Individual Life policies and Family Takaful certificates \*
- ii. Payment of AIA Vitality membership fees for Individual membership



Payment through **Debit Card /Credit Card** only.

\* Note: "Pay online" facility is only available for policies / certificates with In force Premium Paying & In force SVE status:

- In force Premium Paying is a policy / certificate status which indicates a requirement of premium payment to ensure continued coverage of the policy / certificate holder under the policy / certificate.
- In force SVE status is a policy / certificate status which indicates that the Total Cash Value is insufficient to cover the unpaid premium and any indebtedness. The Company shall use any remaining balance to maintain this Policy and its Supplementary Contract in force for such period as the balance of the Total Cash Value will purchase on a pro-rated basis.



#### **JomPAY**

- One-off payment
- Recurring payment via M2U
- Recurring payment via Public Bank e-banking

Maybank2U Mobile App

**New M2U** 

Old M2U

PBB e-banking

Debit/Credit
Card on MyAIA

## PAY ONLINE VIA DEBIT/CREDIT CARD on My AIA

Step 1
Click Pay
Online/ Make a
Payment


Step 2 Select Policy/Certificat e

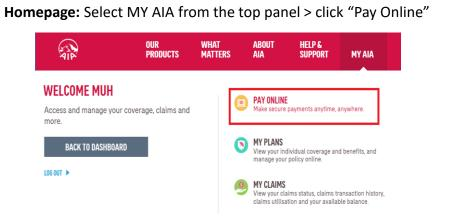
Step 3 Review Step 4
Making the Payment

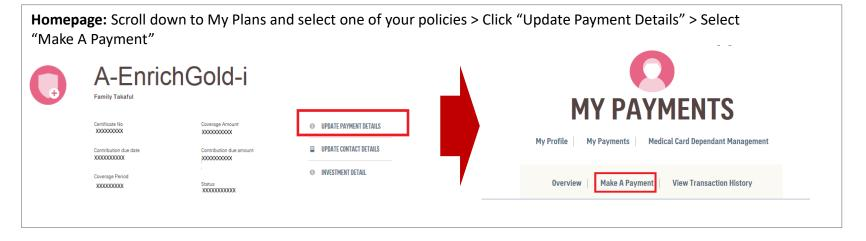
Step 5
Payment
Confirmation

Step 6 Transaction History

1) Here are 3 ways you can access PAY ONLINE from the MY AIA Homepage









#### **JomPAY**

- One-off payment
- Recurring payment via M2U
- Recurring payment via Public Bank e-banking

Maybank2U Mobile App

**New M2U** 

Old M2U

PBB e-banking

Debit/Credit
Card on MyAIA

### PAY ONLINE VIA DEBIT/CREDIT CARD on My AIA

Step 1
Click Pay
Online/ Make a
Payment

Step 2 Select Policy/Certific ate

Step 3 Review Step 4
Making the
Payment

Step 5
Payment
Confirmation

Step 6 Fransaction History

2a) Check the box(es) of the relevant policy/certificate/Automatic Premium Loan/ Policy Loan/ AIA Vitality membership that you would like to make payment(s) for.

← MY PAYMENTS



### MAKE A PAYMENT

Please select the policies that you would like to pay for. You can also pay for your policies in advance.

#### ☐ AIA VITALITY

#### SELECT POLICY



Select the number of advanced payments	Current	RM 10.00	
No Advance Payment ▼	Advanced x 0		
	Total	RM 0.00	
Select the number of advanced payments	Current	RM 3,080.00	
No Advance Payment ▼	Advanced x 0	RM 0.00	
APL - RM 5,767.96	APL	RM 5,767.96	
Policy Loan - RM 3,342.81	PL	RM 3,342.81	



#### **JomPAY**

- One-off payment
- Recurring payment via M2U
- Recurring payment via Public Bank e-banking

Maybank2U Mobile App

**New M2U** 

Old M2U

PBB e-banking

Debit/Credit
Card on MyAIA

### PAY ONLINE VIA DEBIT/CREDIT CARD on My AIA

Step 1
Click Pay
Online/ Make a

Step 2
Select
Policy/Certific
ate

Step 3 Review Step 4 Making the Payment Step 5
Payment
Confirmation

RM 10.00

RM 0.00

RM 0 00

Step 6 Transaction History

2b) Select the number of advance payment/contribution from the dropdown list

e.g. If the policy/certificate is on a quarterly payment cycle, selecting 1 Advance Payment means that the advance payment will be made for the next quarter payment cycle

← MY PAYMENTS



### **MAKE A PAYMENT**

Please select the policies that you would like to pay for. You can also pay for your policies in advance.

#### AIA VITALITY

#### SELECT POLICY

#### CRITICAL COVER

Select the number of advanced payments	Current
No Advance Payment ▼	Advanced x 0
	Total

Select the number of advanced payments	Current	RM 3,080.00
No Advance Payment ▼	Advanced x 0	RM 0.00
No Advance Payment	APL	RM 5,767.96
2 3 4	PL	RM 3,342.81



#### **JomPAY**

- One-off payment
- Recurring payment via M2U
- Recurring payment via Public Bank e-banking

Maybank2U Mobile App

**New M2U** 

Old M2U

PBB e-banking

Debit/Credit
Card on MyAIA

### PAY ONLINE VIA DEBIT/CREDIT CARD on My AIA

Step 1 Click Pay Online/ Make a Pavment Step 2 Select Policy/Certific ate

Step 3 Review Step 4 Making the Payment Step 5
Payment
Confirmation

Step 6 Transaction History

2c) For the repayment of your Automated Premium Loan (APL) and Policy Loan select the respective boxes

You can choose to pay in full or any amount of the APL/Policy Loan, subject to a minimum of RM100

← MY PAYMENTS



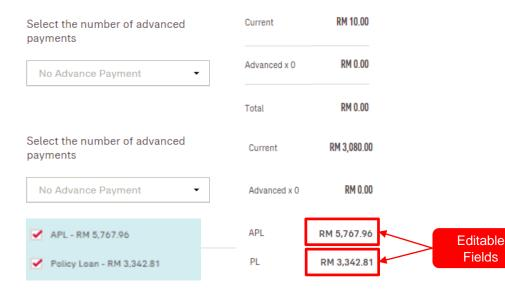
### **MAKE A PAYMENT**

Please select the policies that you would like to pay for. You can also pay for your policies in advance.

#### AIA VITALITY

#### SELECT POLICY

#### CRITICAL COVER





#### **JomPAY**

- One-off payment
- Recurring payment via M2U
- Recurring payment via Public Bank e-banking

Maybank2U Mobile App

**New M2U** 

Old M2U

PBB e-banking

Debit/Credit
Card on MyAIA

## PAY ONLINE VIA DEBIT/CREDIT CARD on My AIA

Step 1
Click Pay
Online/ Make a
Payment

Step 2 Select Policy/Certificat e

Step 3 Review Step 4 Making the Payment Step 5
Payment
Confirmation

Step 6
Transaction
History

3) All the information selected in Step 2, will be displayed for your review. Select Pay Now to proceed with the payment

MY AIA **REVIEW YOUR PAYMENT** Please review the policies you have selected for paymen YOUR PAYMENT SELECTION RM 10.00 **AIA VITALITY** Current AIA Vitality Membership No.: VA XXXXXXXXX RM 0.00 Advanced x 0 Fee/s (including GST) RM 10.00 RM 10.00 Total Due on 25-Aug-2018 RM 3,080,00 CRITICAL COVER Current RM 0.00 Advanced x 0 Premium amount: RM 3.080.00 Paid ANNUALLY RM 5,767.96 Due on 02 March 2018 RM 3,342.81 RM 12.190.77 Total **GRAND TOTAL RM 12.200.77** Please disable your pop-up blocker before proceed PREVIOUS PAY NOW



#### **JomPAY**

- One-off payment
- Recurring payment via M2U
- Recurring payment via Public Bank e-banking

Maybank2U Mobile App

**New M2U** 

Old M2U

PBB e-banking

Debit/Credit
Card on MyAIA

### PAY ONLINE VIA DEBIT/CREDIT CARD on My AIA

Step 1
Click Pay
Online/ Make a
Payment

Step 2
Select
Policy/Certificat
e

Step 3 Review Step 4 Making the Payment Step 5
Payment
Confirmation

Step 6 Transaction History

- 4) Complete your payment details:
- (a) Enter your **Visa/Master Debit/Credit Card** details and complete the required fields on the Online Payment page
- (b) Next, click Proceed
- (c) You will then need to enter the **One Time Pin (OTP)** provided by your credit card issuing bank to complete the transaction



#### **JomPAY**

- One-off payment
- Recurring payment via M2U
- Recurring payment via Public Bank e-banking

Maybank2U Mobile App

**New M2U** 

Old M2U

PBB e-banking

Debit/Credit
Card on MyAIA

### PAY ONLINE VIA DEBIT/CREDIT CARD on My AIA

Step 1
Click Pay
Online/ Make a
Payment

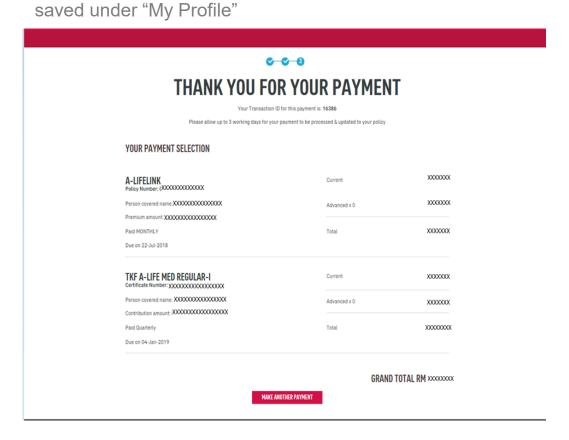
Step 2
Select
Policy/Certificat
e

Step 3 Review Step 4 Making the Payment Step 5
Payment
Confirmation

Step 6 Transaction History

5) You will be directed to the acknowledgement page upon successful payment.

An acknowledgement email and SMS will also be sent to the email address and mobile number





#### **JomPAY**

- One-off payment
- Recurring payment via M2U
- Recurring payment via Public Bank e-banking

Maybank2U Mobile App

**New M2U** 

Old M2U

PBB e-banking

Debit/Credit
Card on MyAIA

### PAY ONLINE VIA DEBIT/CREDIT CARD on My AIA

Step 1
Click Pay
Online/ Make a
Pavment

Step 2 Select Policy/Certificat e

Step 3 Review Step 4
Making the
Payment

Step 5
Payment
Confirmation

Step 6 Transaction History

6) To view your online payment transaction history: From the Homepage, select My Profile > My Payments > View Transaction History > Online Payment

#### TRANSACTION HISTORY

Payment History Online Payment

Select a policy  XXXXXXXXXXXXXXXXXXXXXXXXXXXXXXXXXXX	elect the transaction year
AMOUNT PAID: RM 210.00 SUCCESSFUL Transaction ID: 16386 A-LIFELINK Policy Number: (XXXXXXXXXX Insured Name: XXXXX XXXXXXXX	Transaction date: 18/07/2018 14:18:12
AMOUNT PAID: RM 210.00 SUCCESSFUL Transaction ID: 16130 A-LIFELINK Policy Number: XXXXXXXXXX Insured Name: XXX XXXXXXXXX	Transaction date: 18/06/2018 15:02:45



# Life insurance policy premiums and takaful certificate contributions, policy loans, automatic premium loans:

- 1. JOMPAY
  - i. One-off payment
  - ii. Recurring payment via M2U
  - iii. Recurring payment via Public Bank e-banking
- 2. Maybank2U Mobile App
- 3. NEW Maybank2U
- 4. OLD Maybank2U
- 5. Public Bank e-banking
- 6. Debit/Credit Card on My AIA

### **AIA Vitality Fee:**

Online payment process for AIA Vitality fee



#### **MY AIA**

**AUTO DEBIT** 

**DIRECT DEBIT** 

#### **JomPAY**

- One-off payment
- Recurring payment via M2U
- Recurring payment via Public Bank e-banking

#### PAY ONLINE VIA MY AIA

Step 1

Log in to your
My AIA account

Step 2
Select
'Pay Online

Step 3
Select
'AIA Vitality

Step 4
Review
payment &
complete





#### **WELCOME** MEMBER NAME

Pay Online | My Claims | My Statements & Letters | How To Guides

My Profile | Log Out

Last Log in date: 2020/08/07 16:51:52

#### **ANNOUNCEMENTS**

POLICY SUSTAINABILITY: COVERAGE GUIDE FOR INVESTMENT-LINKED POLICY / CERTIFICATE OWNERS IMPORTANT NOTICE: TEMPORARY CLOSURE OF OUR CUSTOMER CENTRES



#### **MY AIA**

**AUTO DEBIT** 

**DIRECT DEBIT** 

#### **JomPAY**

- One-off payment
- Recurring payment via M2U
- Recurring payment via Public Bank e-banking

#### PAY ONLINE VIA MY AIA

Step 1

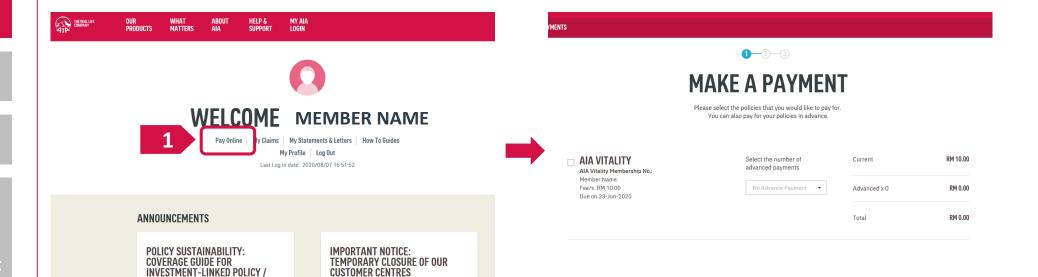
Log in to your

My AIA account

CERTIFICATE OWNERS

Step 2 Select 'Pay Online' Step 3
Select
'AIA Vitality'

Step 4
Review
payment &
complete





#### **MY AIA**

**AUTO DEBIT** 

### **DIRECT DEBIT**

#### **JomPAY**

- One-off payment
- Recurring payment via M2U
- Recurring payment via Public Bank e-banking

#### PAY ONLINE VIA MY AIA

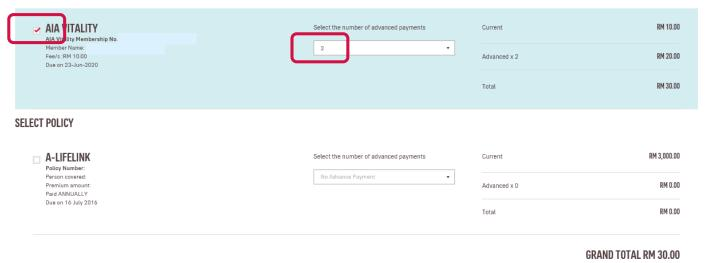
Step 1
Log in to your
My AIA account

Step 2 Select 'Pay Online Step 3
Select
'AIA Vitality'

Step 4
Review
payment &
complete

#### **MAKE A PAYMENT**

Please select the policies that you would like to pay for. You can also pay for your policies in advance.



 Indicate the number of advanced payment(s) you would like to make



#### **MY AIA**

**AUTO DEBIT** 

DIRECT DEBIT

#### **JomPAY**

- One-off payment
- Recurring payment via M2U
- Recurring payment via Public Bank e-banking

#### PAY ONLINE VIA MY AIA

Step 1
Log in to your

Step 2 Select Pay Online Step 3 Select 'AIA Vitality' Step 4 Review payment & complete

- Check the payment details
- Click on "PAY NOW" to complete the transaction
- Payment via My AIA can only be made on weekdays before 6pm

#### **REVIEW YOUR PAYMENT**

Please review the policies you have selected for payment.

#### YOUR PAYMENT SELECTION

AIA VITALITY AIA VITALITY Membership No.	Current	RM 10.00
Member name:	Advanced x 2	RM 20.00
Fee/s RM 10.00		
Due on 23-Jun-2020	Total	RM 30.00

**GRAND TOTAL RM 30.00** 

Please disable your pop-up blocker before proceeding

PREVIOUS

PAY NOW



#### **MY AIA**

#### **AUTO DEBIT**

#### **DIRECT DEBIT**

#### **JomPAY**

- One-off payment
- Recurring payment via M2U
- Recurring payment via Public Bank e-banking

#### PAY ONLINE BY REGISTERING FOR AUTO DEBIT

- Download this Servicing Form <a href="https://www.aia.com.my/content/dam/my/en/docs/forms/aiabhd/Requests/VITALITY%20MEMB">https://www.aia.com.my/content/dam/my/en/docs/forms/aiabhd/Requests/VITALITY%20MEMB</a>
   <a href="mailto:ERSHIP%20SERVICING%20FORM-12062020.pdf">ERSHIP%20SERVICING%20FORM-12062020.pdf</a>
   <a href="mailto:en-align: regular and regular align: regular al
- Submit the completed form to:
  - Any AIA Customer Centres or
  - Email to customercare@aiavitality.com.my



**MY AIA** 

**AUTO DEBIT** 

#### **DIRECT DEBIT**

#### **JomPAY**

- One-off payment
- Recurring payment via M2U
- Recurring payment via Public Bank e-banking

#### PAY ONLINE BY REGISTERING FOR DIRECT DEBIT

- Download this Direct Debit Form <u>https://www.aia.com.my/content/dam/my/en/docs/forms/AIA\_Vitality-DirectDebit\_Authorization\_Form.pdf</u>
- Submit the completed form to:
  - Any AIA Customer Centres or
  - Email to customercare@aiavitality.com.my



**MY AIA** 

**AUTO DEBIT** 

**DIRECT DEBIT** 

#### **JomPAY**

- One-off payment
- Recurring payment via M2U
- Recurring payment via Public Bank e-banking

#### MAKE ONE-OFF PAYMENT VIA JOMPAY

Step 1
Select JomPAY as payment option

Step 2
Fill in your details

Verification

- Log in to your preferred Internet or Mobile Banking provider
  - Under Bill Payments, search for JomPAY

#### **NOTE:**

- Minimum payment required is RM10 (which is the AIA Vitality fee per month)
- To pay for multiple months, please make payment in multiples of RM10



**MY AIA** 

**AUTO DEBIT** 

**DIRECT DEBIT** 

#### **JomPAY**

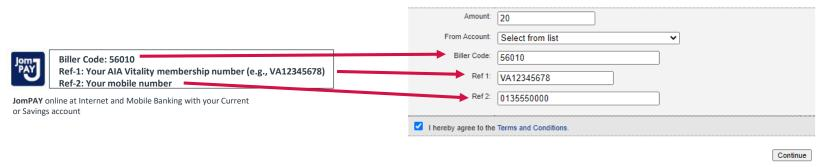
- One-off payment
- Recurring payment via M2U
- Recurring payment via Public Bank e-banking

#### MAKE ONE-OFF PAYMENT VIA JOMPAY

Step 1
Select JomPAY
as payment option
Step 2
Fill in your details
Verification

 Enter the amount you would like to pay, select your preferred bank account, and key in the required details as shown below:

#### On your online banking portal:





**MY AIA** 

**AUTO DEBIT** 

DIRECT DEBIT

#### **JomPAY**

- One-off payment
- Recurring payment via MU2
- Recurring payment via Public Bank e-banking

#### MAKE ONE-OFF PAYMENT VIA JOMPAY

Step 1
Select JomPAY as payment option

Step 2
Fill in your details

Verification

In your subsequent screens, please key in your TAC number/
 Authentication code. Once done, click Confirm/Submit to complete the transaction

#### Tips:

Do add our biller code as your "favourite" for your convenience in the future



**MY AIA** 

**AUTO DEBIT** 

**DIRECT DEBIT** 


#### **JomPAY**

- One-off payment
- Recurring payment via M2U
- Recurring payment via Public Bank e-banking

## HOW TO SET RECURRING PAYMENT VIA JOMPAY USING M2U



Select "JOMPAY" and key in the AIA Vitality Billercode





**MY AIA** 

**AUTO DEBIT** 

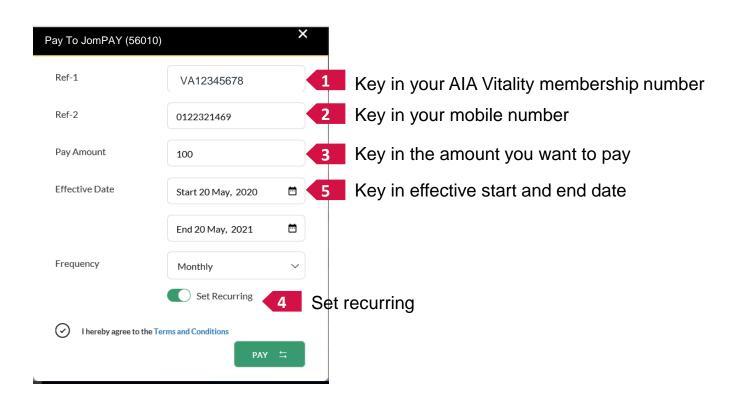
**DIRECT DEBIT** 

#### **JomPAY**

- One-off payment
- Recurring payment via M2U
- Recurring payment via Public Bank e-banking

## HOW TO SET RECURRING PAYMENT VIA JOMPAY USING M2U







**MY AIA** 

**AUTO DEBIT** 

**DIRECT DEBIT** 

#### **JomPAY**

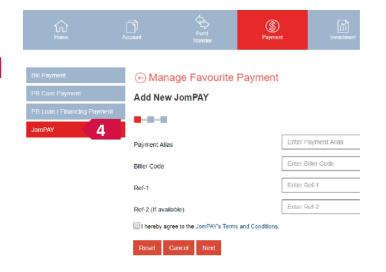
- One-off payment
- Recurring payment via M2U
- Recurring payment via Public Bank e-banking

## HOW TO SET RECURRING PAYMENT VIA JOMPAY USING PUBLIC BANK E-BANKING



 Login in to PBB e-banking > Select 'Payment' > Select 'Manage Favourite Payment' > Add New JomPay







**MY AIA** 

**AUTO DEBIT** 

**DIRECT DEBIT** 

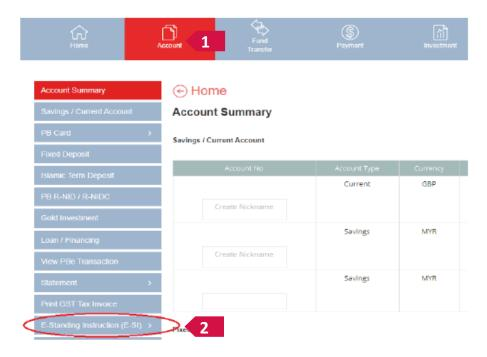
#### **JomPAY**

- One-off payment
- Recurring payment via M2U
- Recurring payment via Public Bank e-banking

## HOW TO SET RECURRING PAYMENT VIA JOMPAY USING PUBLIC BANK E-BANKING



Select 'Account' > Select 'E-Standing Instruction' (E-SI)





**MY AIA** 

**AUTO DEBIT** 

DIRECT DEBIT

#### **JomPAY**

- One-off payment
- Recurring payment via M2U
- Recurring payment via Public Bank e-banking

## HOW TO SET RECURRING PAYMENT VIA JOMPAY USING PUBLIC BANK E-BANKING



Create E-Standing Instruction > Transaction Type > Bill Payment to Favourite JomPay

